### Rack and pinion door closer with link arm



#### ASSA ABLOY DC120

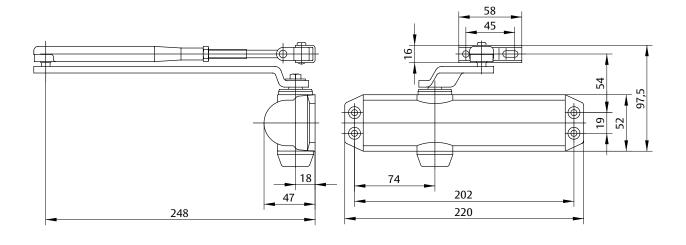
- · Certified in compliance with EN 1154, size 2/3/4
- $\cdot\,$  For single action doors up to 1100 mm

#### Characteristics for DC120

- · Can be used for left and right-handed doors
- · Suitable for fire and smoke protection doors
- Closing speed, latching speed and backcheck continuously adjustable using regulating valves
- Thermodynamic valves for consistent performance
- · Closing force configurable
- Opening angle up to 180° (105° in mounting position EN size 4)
- Standard colours: silver EV1; white, similar to RAL9016; black, similar to RAL9005







### Technical attributes

Technical attributes	
Door width up to	1100 mm
Closing force configurable	EN 2 / 3 / 4
Fire and smoke protection	yes
DIN door swing directions	left / right handed
Closing speed	Variable between 180°-15°
Latching speed	Variable between 15°-0°
Backcheck	Variable above 75°
Weight	1.6 kg
Height	52 mm
Depth	47 mm
Length	220 mm
Certified in compliance with	EN 1154
CE marking for building products	yes

#### The advantages at a glance

Our service for you: here you can see the individual advantages of our door closer models for your respective field of business.

Customer segment	Advantages
Project planners	- Compact design - Favourably priced, reliable closer model
Builders	- Quick and easy installation - Suitable for left and right handed doors - Easy to adjust
Trade	- Inexpensive closer model for standard doors - All-inclusive package with door closer and link arm
User	- Largely unaffected by temperature fluctuations thanks to thermodynamic valves - Backcheck feature offers optimum protection for doors and walls

You can find the complete specifications on the Internet at: (Link of your companies homepage)

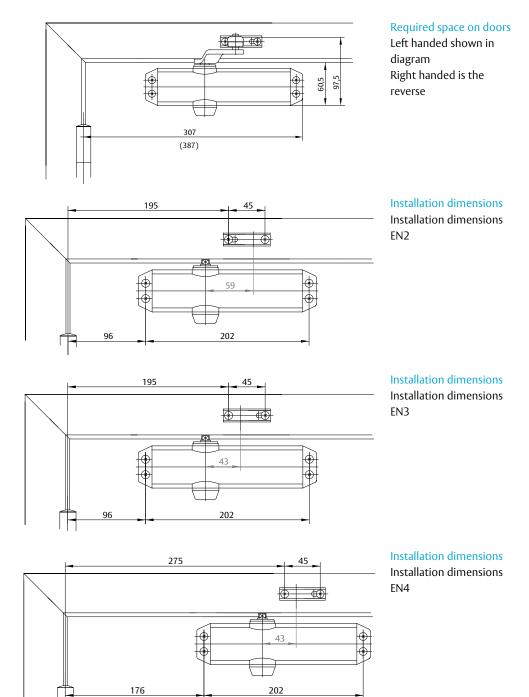
#### Specifications for DC120

ASSA ABLOY Door Closer DC120 featuring rack and pinion technology in compliance with EN 1154

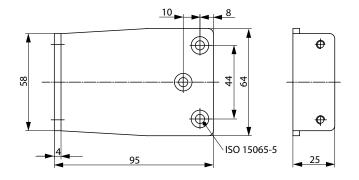
- Closing force configurable, EN size 2/3/4, for doors up to 950 mm (1100 mm) wide
- Closing speed, latching speed and backcheck continuously adjustable
- · Suitable for fire and smoke protection doors
- · CE approved
- · Suitable for left and right handed doors

Accessories:	Colour:
☐ Link arm L141	☐ Silver EV1
☐ Parallel arm bracket	☐ White, similar to
A154	RAL9016
	☐ Black, similar to
	RAL9005

## Dimensional drawings



# Accessories and order placement information



Parallel arm bracket A154
For Parallel Arm installation.
Check suitability for use on fire and smoke protection doors.

Description	Order no.
DC120, EN size 2/3/4, silver EV1	
DC120 EN, size 2/3/4, white, similar to RAL 9016	
DC120 EN, size 2/3/4, brown, similar to RAL8014	
DC120 EN size 2/3/4, black, similar to RAL9005	
DC120 body EN size 2/3/4, silver EV1	
DC120 body EN size 2/3/4, white, similar to RAL9016	
DC120 body EN size 2/3/4, brown, similar to RAL8014	
DC120 body EN size 2/3/4, black, similar to RAL9005	
Hold-open link arm L141, silver EV1	

Description	Order no.
Hold-open link arm L141, white, similar to RAL9016	
Hold-open link arm L141, brown, similar to RAL8014	
Hold-open link arm L141, black, similar to RAL9005	
Parallel arm bracket A154, silver EV1	
Parallel arm bracket A154, white, similar to RAL9016	
Parallel arm bracket A154, brown, similar to RAL8014	
Parallel arm bracket A154, black, similar to RAL9005	